

Foundation Stage Two

Home Learning

# Theme: How Does Your Garden Grow?

# Summer Term Week 6

We would love to see your home learning on Tapestry.

 Listen to the story 'Grandpa's Garden' by Stella Fry again so you are familiar with the story.

https://www.youtube.com/watch?v=32ORaW 0bAJk

- Talk about something that happened at the beginning, middle and end of the story.
- Draw a picture for the beginning, middle and end of the story and write a caption or sentence for each picture.

Play the phonics games below: Phase 2

https://www.phonicsplay.co.uk/DragonsDen.h

<u>tml</u>

Phase 3

https://www.phonicsplay.co.uk/DragonsDen.h

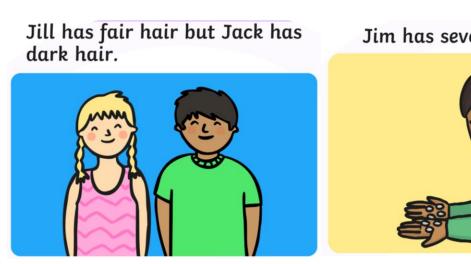
tml

Phase 4

https://www.phonicsplay.co.uk/PictureMatch.

<u>html</u>

- Sign up to Reading Eggs for the 30 day free trial <u>https://readingeggs.co.uk/</u> to access the reading games.
- Read the sentences



Jim has seven silver coins.



The frog

jumps in the



A crab crept

into a crack in

the rock.

Reading (1)

Learning to read can

Children love the games, songs, golden eac

and other rewards which, along with feeling

proud of their reading, really motivate children to keep exploring and learning. Your child can learn to read right now. Register now to start your FREE trial!

be easy and fun! Reading Eggs makes learning to

ead interesting and engaging for

kids, with great online readin games and activities. And it really works!



Register NOW for a

PARENTS TEACHERS

App Stor

Google Play

I can hear

twigs

snapping in

the wind.

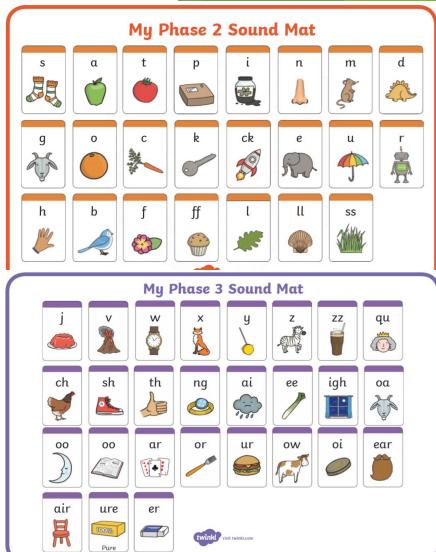
ick here Click here

- Read all the tricky words from phase 2, 3 and 4 phonics that we have learnt this year.
- Can you write the words in sentences?

Phase 2 Tricky Words Word Mat				Phase 3 Tricky Words		
т	no	to	he	she	we	me
<b>.</b>	the		be	you	all	are
into		go	her	was	they	my
		🥮 🗕 ink	In the work and the second sec			

Phase 4 Tricky Words						
said	have	like	<b>SO</b>	do		
some	come	little	one	were		
out what when there						
@						

- Practise the phase 2 and 3 sounds.
- Practise spelling the words below:
- 1. be
- 2. they
- 3. all
- 4. my
- 5. her
- 6. was
- Next pick one of the words and write it in a sentence. Remember finger spaces, a full stop and capital letters.




# Maths lesson 1 - Capacity

Investigate 'capacity' with your child using different containers.

Use the words full, nearly full, half full, empty, nearly empty, half empty, the same.







Watch the video clip all about capacity. <u>https://www.youtube.com/</u> <u>watch?v=TJKwtpm6MaY</u>






## <u>Maths lesson 2</u>

If you have identical bottles or containers, fill them as shown opposite (if not use the illustrations on this slide).

Write down the words:

Full, nearly full, half full, empty, nearly empty, half empty - read the words with your child and ask them to match them to the correct bottles.



# Maths lesson 3 To compare the volume of liquid in different containers

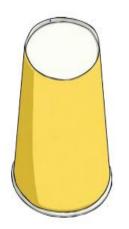
Play the online game to investigate capacity. <u>https://www.splashlearn.com/measurement-games-for-kindergarteners</u>

Which container holds less? Please circle.





Which container holds more? Please circle.





Which container holds the least? Please circle.



Which container holds the most? Please circle.



## Maths lesson 4



Watch the film clip about capacity using the link.

https://www.youtube.com/watch?v=4y0QvlFGxqA



Fill various sized and shaped containers with the same measured amount of water/liquid.

Discuss the capacity. Why are some fuller than others? Why are some emptier?



The ice cream tub holds



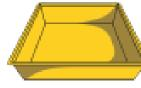
The bucket holds



The plastic cup holds



The bowl holds



The book tray holds



the plastic cup.

#### the book tray.



the water bottle.



the pencil tin.



the ice cream tub.

## Maths lesson 5

# More Than, Less Than Capacity

Pour water from each object below to compare their capacity. Write 'more than' or 'less than' to complete the sentences.

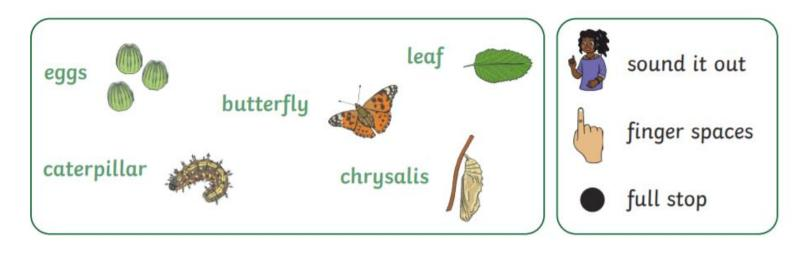
# Topic lesson 1


Last week you learnt about the life cycle of a butterfly.

Can you write a sentence about the life cycle of a butterfly, using the words to help you?

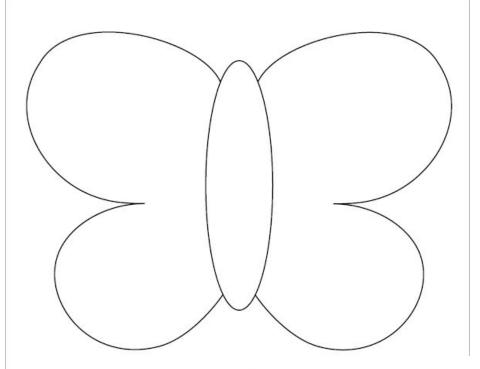
# Life Cycle of a Butterfly Writing Activity

Write about the life cycle of a butterfly by looking at the picture. Use the boxes at the top to help you.





# Topic lesson 2





shutterstock.com • 1215616567

Use the butterfly template to create your own beautiful butterfly design.

Remember, the pattern should be symmetrical which means it should be the same on each side. Look at the examples for inspiration.





#### Additional resource links

Area of Learning	Websites
Phonics/Early Reading	Phonics Play- <u>https://www.phonicsplay.co.uk/#</u> Phonics Bloom- <u>https://www.phonicsbloom.com/</u> Letters and Sounds- <u>https://www.letters-and-sounds.com/</u> Cbeebies- Alphablocks- <u>https://www.bbc.co.uk/cbeebies/shows/alphablocks?page=2</u> Teach Your Monster to Read- <u>https://www.teachyourmonstertoread.com/</u> Oxford Owl- <u>https://www.oxfordowl.co.uk/</u> Teaching Handwriting- <u>https://www.teachhandwriting.co.uk/</u> Vooks- <u>https://www.vooks.com/</u> Scholastic- Classroom Magazine- <u>https://classroommagazines.scholastic.com/</u> Spelling Shed- <u>https://www.spellingshed.com/en-gb</u>
Maths	Maths Mastery (The Maths Programme we follow in school)- https://www.mathematicsmastery.org/ TopMarks- https://www.topmarks.co.uk/ Cbeebies- Numberblocks- https://www.bbc.co.uk/cbeebies/games/numberblocks-make-and- play?collection=fun-activities-for-toddlers-and-preschoolers ICT Games- http://www.ictgames.com/
Other Websites	Twinkl- https://www.twinkl.co.uk/ Bee Bot App for Computing- https://play.google.com/store/apps/details?id=com.tts.beebot&hl=en_US https://apps.apple.com/gb/app/bee-bot/id500131639 Explorify for Science- https://explorify.wellcome.ac.uk/ Orchard Toys- https://www.orchardtoys.com/- Free things to do section